



Quilty Delights

January Block of the Month-Cross and Crown

Cutting instructions:

Color A (Pictured as purple):

(2) 3 ¼ inches square, cut twice on the diagonal 

(2) 4 ⅞ inches square, cut once on the diagonal 


Color B (Pictured as green):

(1) 2 ½ inch square

Color C (Background):

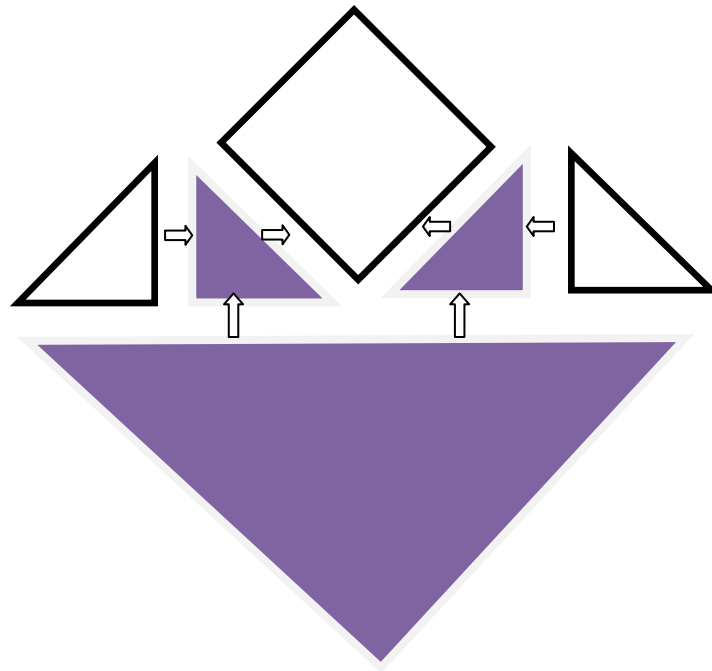
(4) 2 ½ inch squares

(4) 4 ½ inch by 2 ½ inch rectangles

(2) 3 ¼ inch squares, cut twice on the diagonal 

Block Construction:

Using a $2\frac{1}{2}$ inch square, (2) Color A triangles cut twice on the diagonal from the $3\frac{1}{4}$ inch square and (2) Color C triangles cut twice on the diagonal from the $3\frac{1}{4}$ inch square, assemble according to the following diagram:



Make four of these units.

Final assembly:

Use the four previously assembled units, the (4) Color C 4 ½ by 2 ½ inch rectangles and the Color B 2 ½ inch square and assemble according the following diagram:

